

## **Greater Las Vegas Association of REALTORS® May2019 Statistics**

	Single Family Residential Units			Condo/Townhouse Units			
AVAILABILITY AT END OF PERIOD	May 19	Change from Apr 19	Change from May 18	May 19	Change from Apr 19	Change from May 18	
# of available units listed	12,385	+3.2%	+36.5%	2,928	+3.2%	+50.9%	
Median list price of available units	\$ 334,725	+1.5%	+3.0%	172,250	-1.0%	+7.7%	
Average list price of available units	\$ 477,959	+0.4%	-1.7%	194,131	+1.0%	+4.1%	
*AVAILABILITY AT END OF PERIOD	May 19	Apr 19	Change from May 18	May 19	Change from Apr 19	Change from May 18	
# of available units listed w/o offers	7,855	+5.6%			+2.7%		
Median list price of available units w/o offers	\$ 350,000	+0.0%			-0.5%		
Average list price of available units w/o offers	\$ 540,652	+0.2%	-16.5%	\$ 196,153	+1.3%	-1.0%	
NEW LISTINGS THIS PERIOD	May 19	Change from Apr 19	Change from May 18	May 19	Change from Apr 19	Change from May 18	
# of new listings	4,597	+6.7%	+16.5%	1,054	+3.6%	+16.2%	
Median price of new listings	\$ 325,500	+0.2%	+5.0%	\$ 179,700	-0.1%	+8.9%	
Average price of new listings	\$ 413,328	-3.0%	+2.6%	\$ 196,750	-0.4%	+10.1%	
UNITS SOLD THIS PERIOD	May 19	Change from Apr 19	Change from May 18	May 19	Change from Apr 19	Change from May 18	
# of units sold	3,281	+14.2%	+4.5%	764	+1.5%	+1.9%	
Median price of units sold	\$ 300,000	+0.0%	+1.7%	\$ 179,500	+5.6%	+12.2%	
Average price of units sold	\$ 358,129	+4.1%	+5.1%	\$ 188,411	+2.8%	+11.2%	
TIME ON MARKET FOR UNITS SOLD THIS PERIOD	May 19	Apr 19	May 18	May 19	Apr 19	May 18	
0-30 days	55.1%	55.6%	73.6%	55.6%	58.2%	78.1%	
31-60 days	19.9%	18.7%	13.6%	21.3%	21.1%	13.3%	
61-90 days	10.5%	9.9%	5.6%	11.8%	8.2%	4.0%	
91-120 days	5.4%	6.0%	2.4%	4.1%	5.3%	1.6%	
121+ days	9.1%	9.8%	4.8%	7.2%	7.2%	2.9%	
TOTAL HOME SALES DOLLAR VALUE FOR UNITS SOLD THIS PERIOD	May 19	Apr 19	Change from May 18	May 19	Change from Apr 19	Change from May 18	
	\$ 1,175,020,592	+18.9%	+9.9%	\$ 143,945,708	+4.3%	+13.3%	

<sup>\*</sup>This category reflects the existing market availability of listings without pending or contingent offers.

Source: Greater Las Vegas Association of REALTORS®

For media inquiries, please call George McCabe, with B&P Public Relations, at (702) 325-7358.



## **Greater Las Vegas Association of REALTORS® May 2019 Statistics**

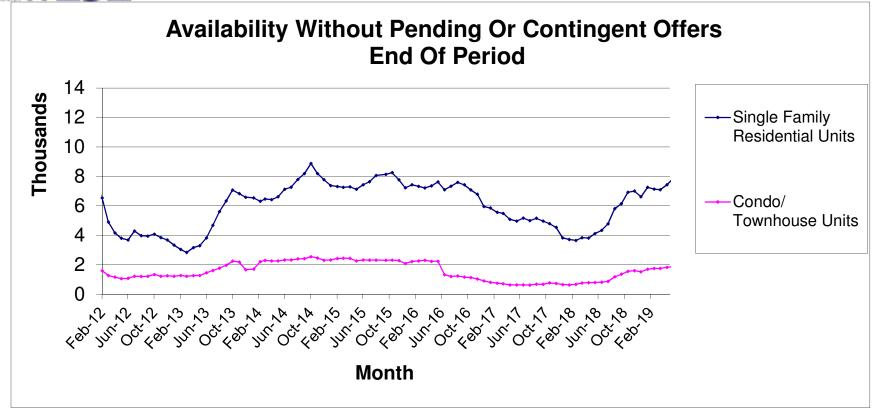
## Sold Units Statistics by Area (see map)

	Single Fa	Single Family Residential Units			Condo/Townhouse Units		
	# of units sold	Median Sold	Average Sold	# of units sold	Median Sold	Average Sold	
Area	# Of utilits solu	Price	Price	# Of Utilits Sold	Price	Price	
101 - North	52	\$199,900		2	\$165,000	\$165,000	
102 - North	111	\$305,000		6	\$217,500	\$207,767	
103 - North	378	\$279,900	\$293,084	53	\$199,900	\$200,877	
201 - East	42	\$199,950	\$193,803	4	\$100,950	\$101,700	
202 - East	68	\$229,450	\$222,159	24	\$98,194	\$106,637	
203 - East	69	\$249,000	\$276,683	14	\$132,000	\$133,814	
204 - East	131	\$239,999	\$248,801	33	\$136,000	\$155,658	
301 - South	62	\$255,450	\$266,394	47	\$164,990	\$161,929	
302 - South	89	\$255,000	\$265,698	49	\$129,000	\$128,752	
303 - South	150	\$308,500	\$332,419	32	\$199,500	\$202,406	
401 - North West	24	\$254,998	\$264,933	7	\$106,380	\$110,728	
402 - North West	96	\$240,000	\$246,134	34	\$146,194	\$143,002	
403 - North West	85	\$280,000	\$305,440	62	\$171,400	\$171,761	
404 - North West	159	\$459,880	\$568,670	38	\$269,450	\$284,265	
405 - North West	278	\$314,900	\$366,737	43	\$185,000	\$192,088	
501 - South West	47	\$285,000	\$354,104	25	\$156,900	\$168,268	
502 - South West	163	\$379,000	\$562,842	41	\$169,900	\$207,940	
503 - South West	146	\$327,000	\$358,996	87	\$185,000	\$209,073	
504 - South West	157	\$309,900	\$374,879	25	\$191,999	\$198,183	
505 - South West	216	\$325,000	\$382,869	11	\$248,900	\$252,541	
601 - Henderson	26	\$322,000	\$388,315	22	\$200,000	\$196,799	
602 - Henderson	116	\$342,250	\$402,893	39	\$209,000	\$216,390	
603 - Henderson	69	\$348,000	\$373,176	13	\$245,500	\$281,606	
604 - Henderson	56	\$302,495	\$331,880	1	\$136,000	\$136,000	
605 - Henderson	71	\$335,000	\$386,721	14	\$237,500	\$224,379	
606 - Henderson	211	\$425,000	\$598,018	26	\$250,250	\$290,606	
701 - Boulder City	22	\$362,450	\$450,539	3	\$285,950	\$266,970	
702 - Boulder City	1	\$398,000	\$398,000	5	\$228,999	\$256,780	
800 - Mesquite	1	\$319,000	\$319,000	1	\$146,000	\$146,000	
801 - Muddy River (Moapa, Glendale,	-	ψ010,000	ψ010,000	'	ψ1+0,000	ψ140,000	
Logandale, Overton)	13	\$340,000	\$305,465	_	\$0	\$0	
802 - Mt. Charleston/Lee Canyon	1	\$189,000	\$189,000	-	\$0	\$0	
803 - Indian Springs/Cold Creek		\$0	\$0		\$0	\$0	
804 - Mountain Springs	_	\$0	\$0	_	\$0	\$0	
805 - Blue Diamond	_	\$0	\$0	-	\$0	\$0	
806 - State Line/Jean/Goodsprings	_	\$0	\$0	-	\$0	\$0	
807 - Sandy Valley	_	\$0	\$0	-	\$0	\$0	
808 - Laughlin	1	\$299,900		3	\$88,000	\$112,300	
809 - Other Clark County	-	\$0	\$0		\$00,000	\$112,300	
810 - Pahrump	58	\$257,950			\$0	\$0	
811 - Nye County	1	\$99,500	\$99,500	-	\$0 \$0	\$0	
812 - Lincoln County	3	\$89,000	\$109,000	-	\$0 \$0	\$0	
813 - Other Nevada	1	\$539,990	\$539,990	-	\$0	\$0	
814 - Amargosa Valley	_ '	\$039,990	\$539,990 \$0	-	\$0	\$0	
815 - Beatty	-			-		\$0	
816 - White Pine County		\$125,000	\$0 \$141.019	-	\$0 \$0	\$0	
	11	\$125,000	\$141,018				
817 - Searchlight	-	\$0	\$0	-	\$0	\$0 \$0	
900 - Outside Nevada	2	\$397,000	\$397,000	-	\$0	\$0	

Source: Greater Las Vegas Association of REALTORS®

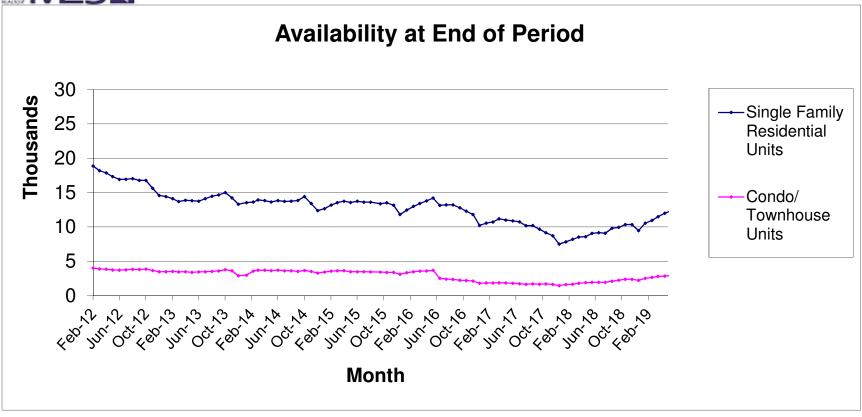
For media inquiries, please call George McCabe, B&P Public Relations, at (702) 325-7358.





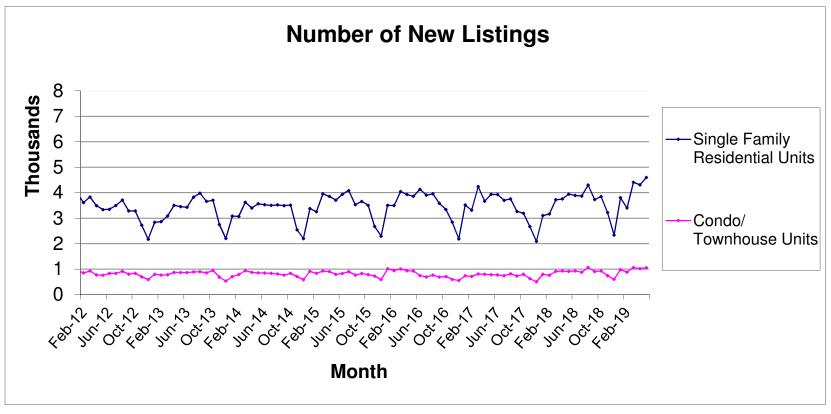
For media inquires, please call George McCabe, B&P Public Relations, at (702) 325-7358.





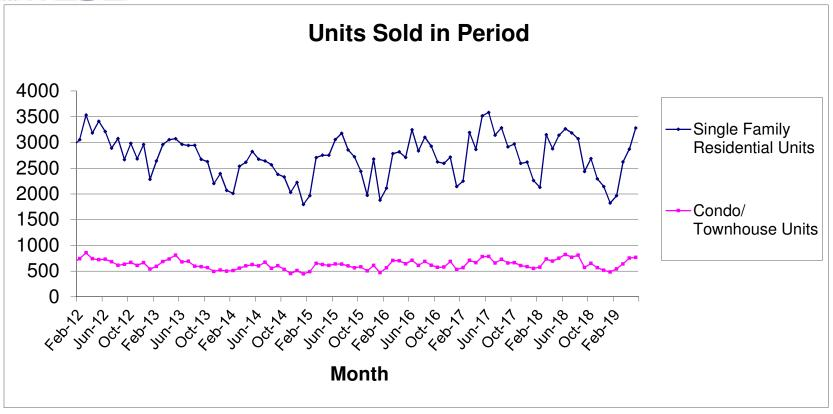
For media inquires, please call George McCabe, B&P Public Relations, at (702) 325-7358.





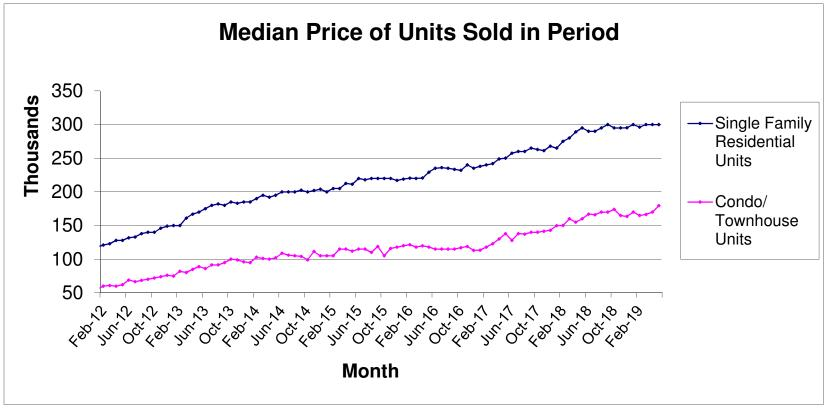
For media inquires, please call George McCabe, B&P Public Relations, at (702) 325-7358.





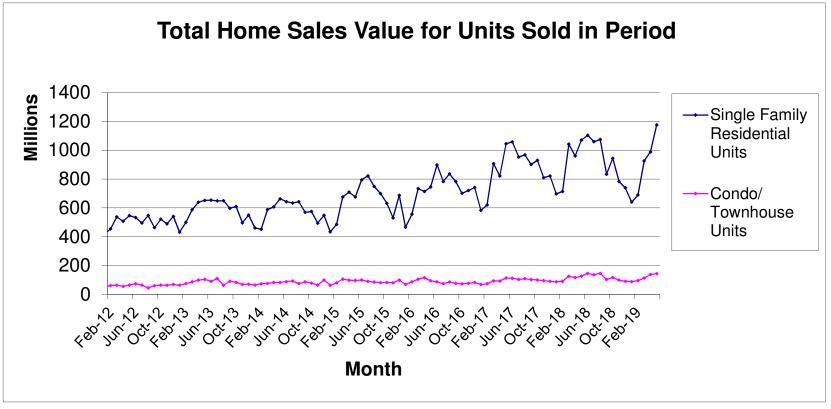
For media inquires, please call George McCabe, B&P Public Relations, at (702) 325-7358.





For media inquires, please call George McCabe, B&P Public Relations, at (702) 325-7358.





For media inquires, please call George McCabe, B&P Public Relations, at (702) 325-7358.