

		Single Family Residential Units				Condo/Townhouse Units			
AVAILABILITY AT END OF PERIOD		Jul 18	Change from Jun 18	Change from Jul 17		Jul 18	Change from Jun 18	Change from Jul 17	
# of available units listed		9,093	-0.7%	-10.7%		1,935	-0.3%	+17.3%	
Median list price of available units	\$	338,000	+2.5%	+13.1%		167,000	+1.2%	+19.3%	
Average list price of available units	\$	488,056	+0.7%	+11.0%		192,285	+1.9%	+16.9%	
*AVAILABILITY AT END OF PERIOD		Jul 18	Change from Jun 18	Change from Jul 17		Jul 18	Change from Jun 18	Change from Jul 17	
# of available units listed w/o offers		4,787	+10.4%	-4.2%		878	+6.8%		
Median list price of available units w/o offers	\$	383,900	-2.6%	+8.1%		169,000	+2.5%		
Average list price of available units w/o offers	\$	598,376	-5.6%	+4.0%	\$	201,990	+2.6%	+4.1%	
NEW LISTINGS THIS PERIOD		Jul 18	Change from Jun 18	Change from Jul 17		Jul 18	Change from Jun 18	Change from Jul 17	
# of new listings		3,868	-0.6%	+4.6%		875	-5.8%	+18.4%	
Median price of new listings	\$	315,000	+1.6%	+14.6%	\$	175,000	+2.6%	+25.9%	
Average price of new listings	\$	393,893	+0.8%	+12.8%	\$	187,137	+1.3%	+21.0%	
UNITS SOLD THIS PERIOD		Jul 18	Change from Jun 18	Change from Jul 17		Jul 18	Change from Jun 18	Change from Jul 17	
# of units sold		3,186	-2.4%	+1.4%		769	-6.4%	+17.2%	
Median price of units sold	\$	290,000	+0.0%	+11.5%	\$	166,000	-0.6%	+20.3%	
Average price of units sold	\$	332,331	-1.7%	+9.6%	\$	176,947	-0.7%	+11.8%	
TIME ON MARKET FOR UNITS SOLD THIS PERIOD		Jul 18	Jun 18	Jul 17		Jul 18	Jun 18	Jul 17	
0-30 days		74.8%	74.7%	67.2%		74.0%	77.7%	74.7%	
31-60 days		14.2%	14.4%	15.0%		15.5%	13.5%	13.0%	
61-90 days		5.2%	5.1%	7.2%		5.2%	4.3%		
91-120 days		2.4%	2.0%	4.3%		2.5%	1.9%	3.2%	
121+ days		3.4%	3.8%	6.3%		2.9%	2.6%		
TOTAL HOME SALES DOLLAR VALUE FOR UNITS SOLD THIS PERIOD		Jul 18	Change from Jun 18	Change from Jul 17		Jul 18	Change from Jun 18	Change from Jul 17	
	\$ 1	,058,805,219	-4.0%	+11.1%	\$	136,071,907	-7.1%	+31.0%	

\*This category reflects the existing market availability of listings without pending or contingent offers.

Source: Greater Las Vegas Association of REALTORS®

For media inquiries, please call George McCabe, with B&P Public Relations, at (702) 325-7358.



## Greater Las Vegas Association of REALTORS® July 2018 Statistics

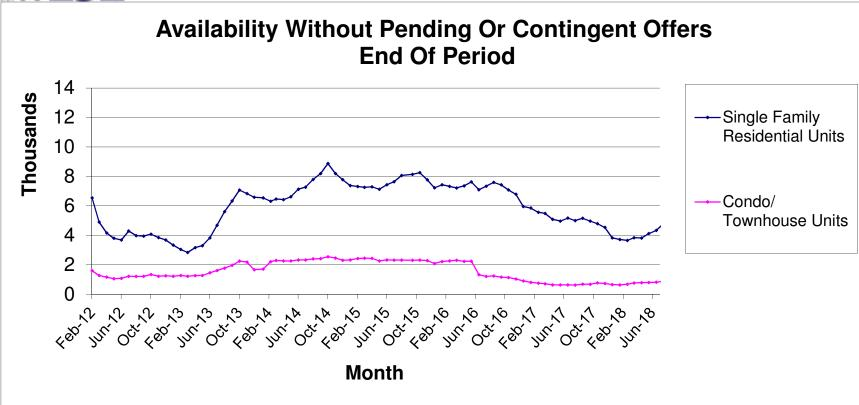
## Sold Units Statistics by Area (see map)

	Single Fa	mily Residentia		Condo/Townhouse Units			
	# of units sold		Average Sold	# of units sold		Average Sold	
Area		Price	Price		Price	Price	
101 - North	39	\$193,000	\$196,619	4	\$85,550	\$96,025	
102 - North	202	\$304,000	\$360,580	6	\$204,500		
103 - North	375	\$270,500	\$282,648	40	\$173,750	\$178,050	
201 - East	64	\$181,750	\$178,920	2	\$62,500	\$62,500	
202 - East	71	\$200,000	\$205,474	22	\$88,000	\$101,932	
203 - East	75	\$228,000	\$243,827	18	\$128,025	\$124,331	
204 - East	154	\$240,000	\$250,878	20	\$121,500	\$134,389	
301 - South	66	\$250,000	\$264,748	61	\$164,250	\$159,054	
302 - South	94	\$260,000	\$279,466	47	\$124,900	\$129,732	
303 - South	151	\$295,000	\$317,170	31	\$203,000	\$195,594	
401 - North West	23	\$234,000	\$246,709	4	\$117,500	\$116,250	
402 - North West	127	\$229,900	\$233,510	19	\$145,000	\$140,261	
403 - North West	76	\$280,444	\$302,804	77	\$144,000	\$154,461	
404 - North West	136	\$387,000	\$472,147	40	\$259,250	\$262,063	
405 - North West	261	\$300,000	\$342,337	43	\$180,000	\$182,105	
501 - South West	51	\$308,000	\$371,677	33	\$160,000	\$157,373	
502 - South West	152	\$385,000	\$524,663	42	\$176,500	\$208,401	
503 - South West	102	\$335,000	\$356,627	84	\$155,000	\$183,007	
504 - South West	175	\$292,000	\$326,746	24	\$169,000	\$178,320	
505 - South West	193	\$310,000	\$380,849	13	\$242,000	\$248,154	
601 - Henderson	38	\$320,000	\$368,852	16	\$205,000	\$195,574	
602 - Henderson	85	\$331,000	\$364,908	39	\$198,500	\$198,940	
603 - Henderson	45	\$363,118	\$401,420	17	\$225,000	\$221,882	
604 - Henderson	59	\$306,865	\$304,063	9	\$160,000	\$154,442	
605 - Henderson	78	\$288,500	\$303,691	16	\$186,500	\$184,094	
606 - Henderson	184	\$402,500	\$480,916	29	\$237,500	\$238,139	
701 - Boulder City	12	\$317,500	\$366,867	1	\$138,000	\$138,000	
702 - Boulder City	2	\$387,500	\$387,500	3	\$211,000	\$223,633	
800 - Mesquite	1	\$269,000	\$269,000	2	\$231,913	\$231,913	
801 - Muddy River (Moapa, Glendale,		<b>+</b> ,	+,		+,	<b>+</b> ,	
Logandale, Overton)	11	\$245,000	\$258,500	-	\$0	\$0	
802 - Mt. Charleston/Lee Canyon	4	\$402,500	\$382,250	-	\$0	\$0	
803 - Indian Springs/Cold Creek	2	\$230,000	\$230,000	_	\$0	\$0	
804 - Mountain Springs	-	\$0	\$0	-	\$0		
805 - Blue Diamond	-	\$0	\$0	-	\$0	\$0	
806 - State Line/Jean/Goodsprings	-	\$0	\$0	_	\$0	\$0	
807 - Sandy Valley	2	\$265,000	\$265,000	-	\$0	\$0	
808 - Laughlin	4	\$232,000	\$224,414	2	\$121,998	\$121,998	
809 - Other Clark County	-	\$0	\$0	-	\$0	\$0	
810 - Pahrump	52	\$241,000	\$243,133	-	\$0	\$0	
811 - Nye County	-	\$0	\$0	-	\$0	\$0	
812 - Lincoln County	3	\$115,000	\$165,000	-	\$0	\$0	
813 - Other Nevada	-	\$0	\$0	-	\$0 \$0	\$0	
814 - Amargosa Valley	_	\$0	\$0 \$0	_	\$0	\$0	
815 - Beatty	2	\$68,500	\$68,500	-	\$0 \$0	\$0	
816 - White Pine County	12	\$81,000	\$123,167	2	\$92,500	\$92,500	
817 - Searchlight	- 12	\$81,000	\$123,107	-	<del>492,500</del> \$0	\$92,500	
900 - Outside Nevada	4	<sub>40</sub> \$142,725	<del>پ</del> وں \$142,613	- 2	<del>پ</del> و \$118,250		

Source: Greater Las Vegas Association of REALTORS®

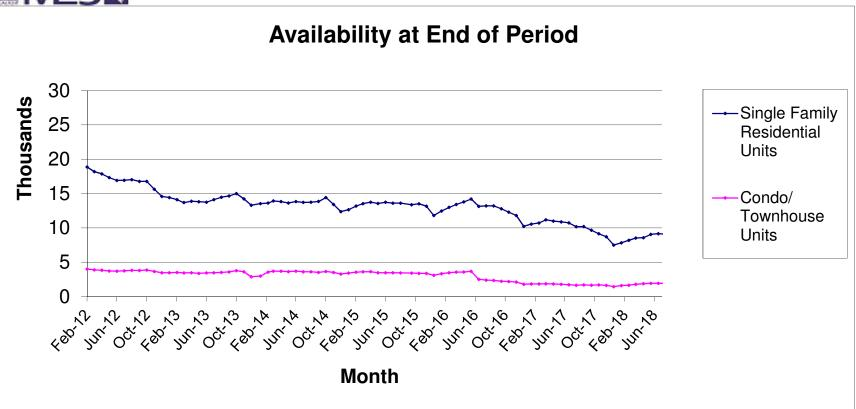
For media inquiries, please call George McCabe, B&P Public Relations, at (702) 325-7358.





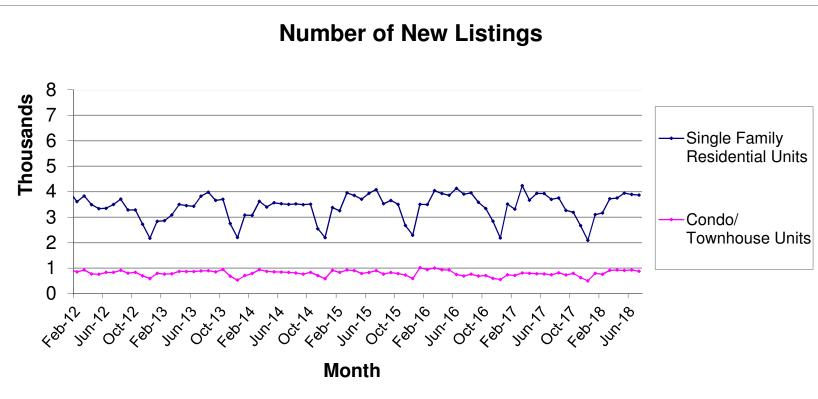
For media inquires, please call George McCabe, B&P Public Relations, at (702) 325-7358.





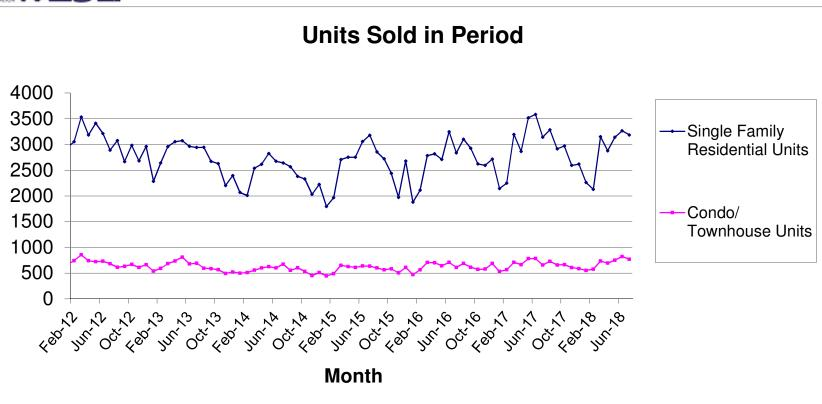
For media inquires, please call George McCabe, B&P Public Relations, at (702) 325-7358.





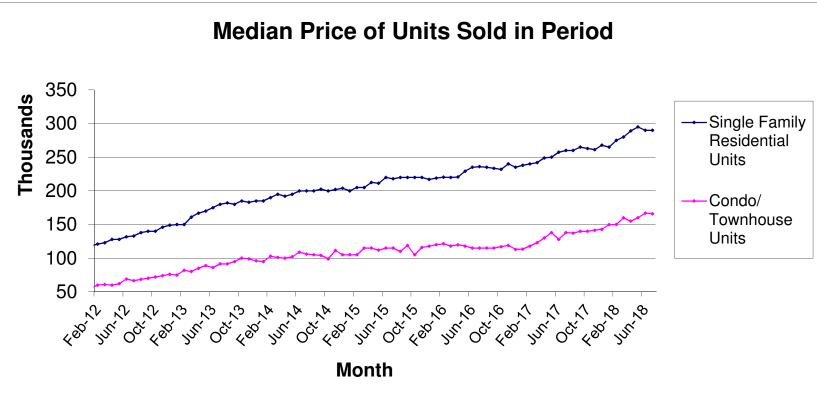
For media inquires, please call George McCabe, B&P Public Relations, at (702) 325-7358.





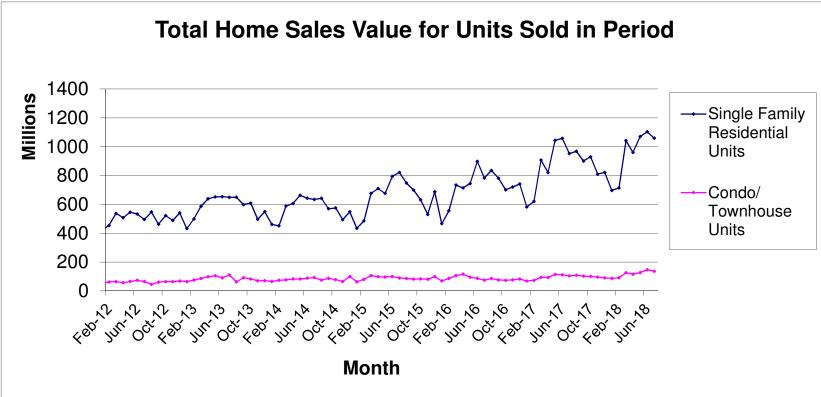
For media inquires, please call George McCabe, B&P Public Relations, at (702) 325-7358.





For media inquires, please call George McCabe, B&P Public Relations, at (702) 325-7358.





For media inquires, please call George McCabe, B&P Public Relations, at (702) 325-7358.